

# Jojo

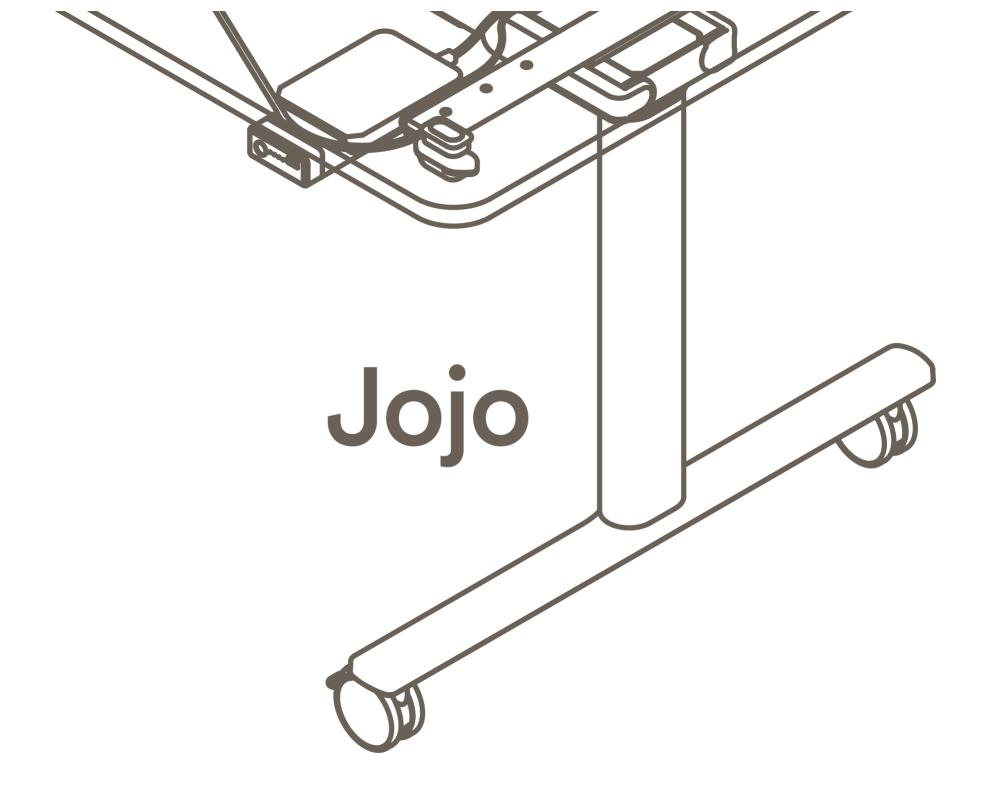
**Specification Guide** 

# Jojo

The Ultimate Flexible Table Solution.

The Jojo Electric Folding Table combines the ergonomic benefits of height adjustable desking with the mobility of a folding frame.

Jojo uses a rechargeable battery to activate height adjustment, which promotes agility within the workplace.

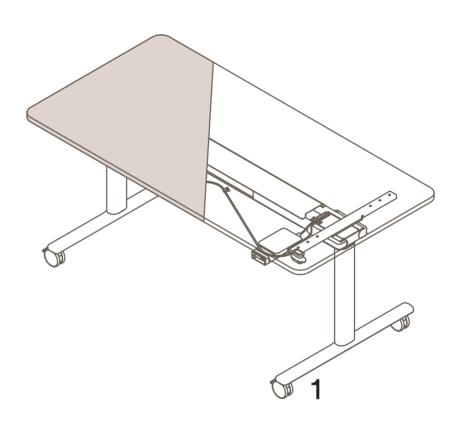




# 1. Frame Powdercoat

All steel frame is available in Noir and Blanc powdercoat.





Colours are representative only, please check with your Thinking Works consultant to view samples of any specific colour.

# Jojo Features

### Dimensions

Minimum Height	710mm
Maximum Height	1330mm
(Dimensions to underside	of worktop)

Weight Capacity 45kg

(Evenly Distributed Load including worktop) (Maximum Point Load 30kg)

#### **Functions**

- Soft touch silicon handset with up + down control
- Rechargeable battery system for wireless operation
- Built-in Impact Stop Function
- 3 Stage lifting Column with Spindle Drive
- Travel Speed = 35mm/Second
- Noise <50dB
- Castor feet for office mobility

### **Battery System**

- Lithium Ion battery pack with 2.2AH capacity
- 40 up/down cycles from a charged battery
- 4 LED indicator shows remaining charge
- Audible "beep" when battery needs charging
- Worktop mounted for insertion and removal
- USB port for charging mobile phones
- Battery standby power consumption 0.1W

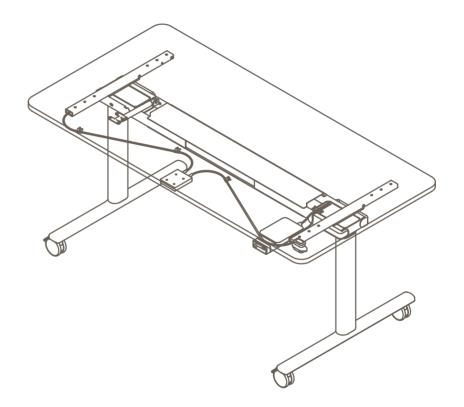
#### Warranty

Electric Frame 10yrs Electrical Components 5yrs

### **Country of Origin**

Australia

For additional Techincal Information, please check with your local Thinking Works consultant.



# Jojo Electric Height Adjustable + Folding

### **Materials Information**

JJE-1000

1200 - 2000mm

750

- 1000mm

130/230

60

# **Frame Finish**

Powdercoat Steel

- a. Noir
- b. Blanc

### **Castor Finish**

a. Black

b. White

### **Control Box & Handset Finish**

a. Black

## **Operating Noise Level**

<50Db

Height Range 710mm to 1330mm to underside of worktop

Travel Speed 35/mm per second

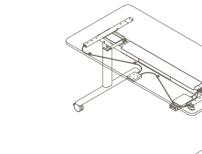
Battery System 40 up/down cycles from a charged battery

Handset Soft touch silicon handset with up + down control

Maximum inc. worktop Maximum Point Load 45kg 30kg

#### Notes:

\* Worktops 1200-1800mm long have 130mm overhang at endsof the table.
Worktops 1801-2000mm long have longer overhang at the ends of the table up to 230mm.
\*\*Folded footprint of table is 750mm wide. Each additional stacked table adds 220mm.



WORKTOP

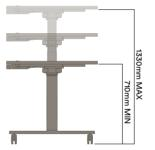
LENGTH

1200 - 2000

DISTANCE

BETWEEN FEET

860 - 1460







Works

### **Specification**

Due to our policy of continuous product development, specifications and finishes may change without prior notice.

### **Sustainability Policy**

We realise the importance of responsible business practices and have in place numerous product and company sustainability certifications. We would encourage you to download our annual Sustainability Report from the Thinking Works website to get a full overview of our sustainability program.

Thinking Works © Copyright 2022 All right reserved



www.sydneyofficefurniture.com.au